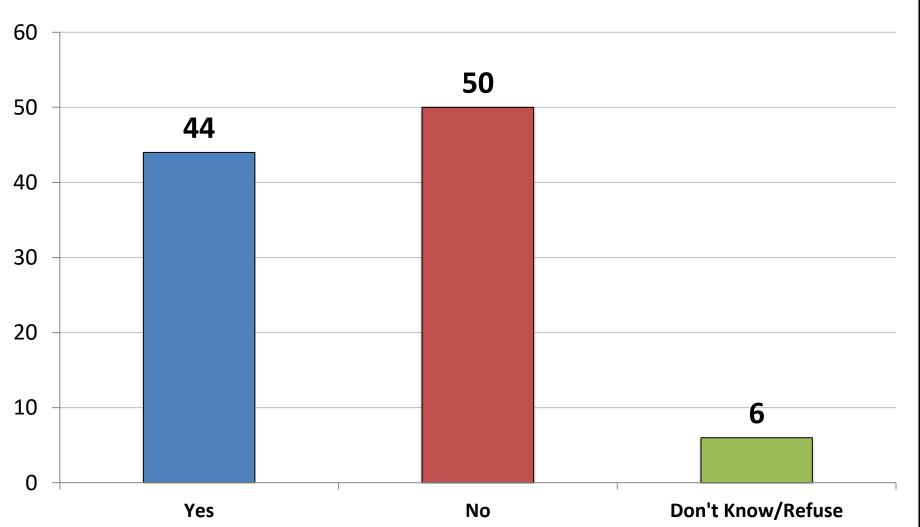
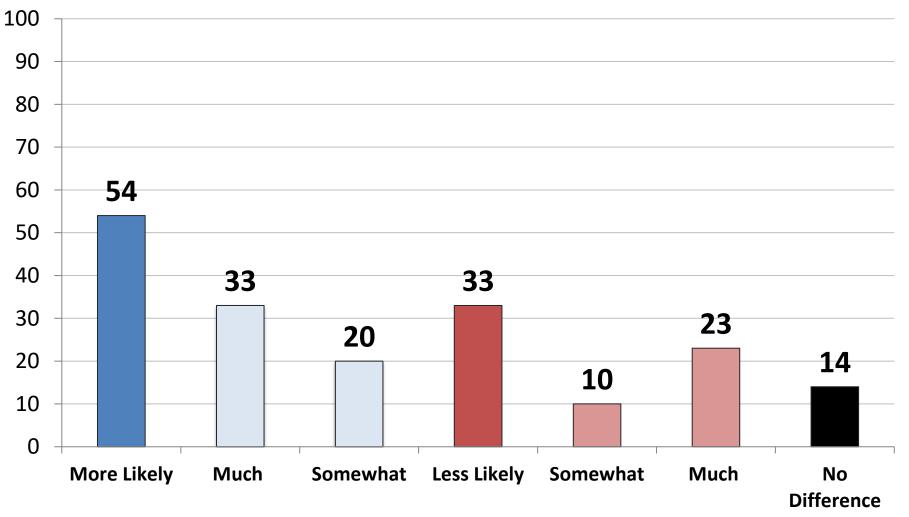
Do you believe your rights were violated by government mandates and lockdowns during the recent COVID-19 Pandemic?



	<u>Yes</u>	<u>No</u>
East	46	51
Midwest	45	50
South	44	49
West	42	52
Vote Trump 2020	65	29
Vote Biden 2020	25	70
Vote Cong. – GOP	64	31
Vote Cong. – DEM	24	71
Vote Cong.– UND	41	47
Approve Biden	29	68
Disapprove Biden	60	34
Republican	65	30
Democrat	30	65
Independent	37	55
Liberal	34	63
Moderate	34	58
Conservative	62	33
White	48	47
African- American	24	69
Hispanic	49	46
Under 55	50	44
Over 55	37	58
Married	51	45
Single	41	52
Men	56	41
Women	34	59
Live in Urban Area	52	43
Live in Suburban Area	40	55
Live in Rural Area	43	51
		1

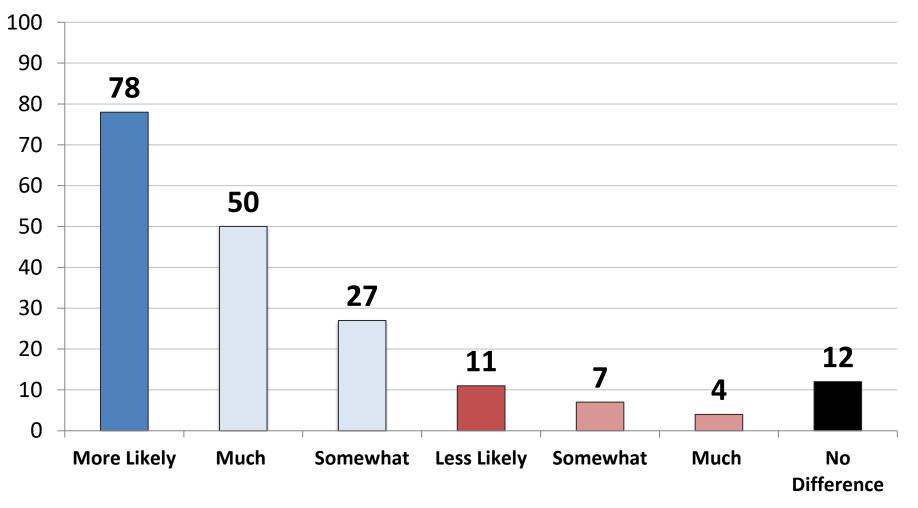
National – iCan September 2022 ✓ McLaughlin & Associates

Are you more likely or less likely to vote for a candidate who supports mask, social distancing, vaccine and testing mandates?



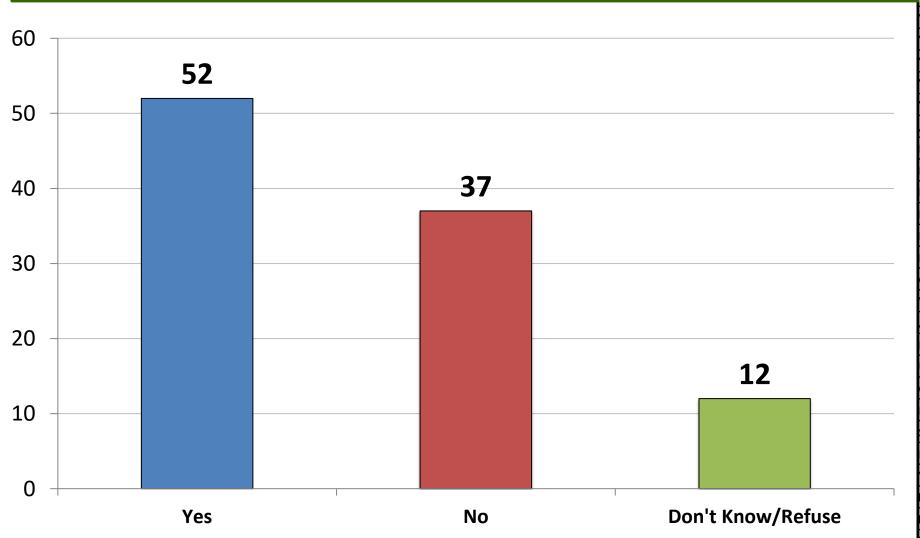
	<u>M.L.</u>	<u>L.L.</u>	<u>N.D.</u>
East	60	26	14
Midwest	42	39	19
South	56	33	12
West	55	34	11
Vote Trump 2020	28	58	13
Vote Biden 2020	77	10	14
Vote Cong. – GOP	33	55	12
Vote Cong. – DEM	80	6	14
Vote Cong.– UND	28	49	23
Approve Biden	80	9	10
Disapprove Biden	28	56	15
Republican	34	54	13
Democrat	78	8	14
Independent	47	39	14
Liberal	81	9	10
Moderate	56	27	17
Conservative	29	58	13
White	47	41	12
African- American	69	12	19
Hispanic	72	16	12
Under 55	58	29	13
Over 55	48	38	15
Married	53	37	11
Single	58	26	16
Men	50	39	12
Women	57	28	15
Live in Urban Area	65	23	13
Live in Suburban Area	50	37	13
Live in Rural Area	46	39	15
	•		_

Are you more likely or less likely to support a candidate who supports policies empowering citizens to make medical decisions for themselves and their families?



	<u>M.L.</u>	<u>L.L.</u>	<u>N.D.</u>
East	78	11	12
Midwest	81	8	11
South	78	11	12
West	74	14	12
Vote Trump 2020	83	6	11
Vote Biden 2020	73	16	12
Vote Cong. – GOP	85	6	9
Vote Cong. – DEM	73	15	12
Vote Cong UND	62	12	27
Approve Biden	75	15	10
Disapprove Biden	81	7	12
Republican	84	7	10
Democrat	74	15	12
Independent	75	11	14
Liberal	80	15	6
Moderate	70	12	18
Conservative	83	6	11
White	81	9	10
African- American	69	15	16
Hispanic	70	17	14
Under 55	77	12	11
Over 55	78	9	13
Married	80	9	11
Single	74	14	13
Men	81	10	10
Women	75	12	14
Live in Urban Area	77	10	13
Live in Suburban Area	78	11	11
Live in Rural Area	79	11	10

Do you believe the pharmaceutical industry and federal government overstated the effectiveness of COVID-19 vaccines?



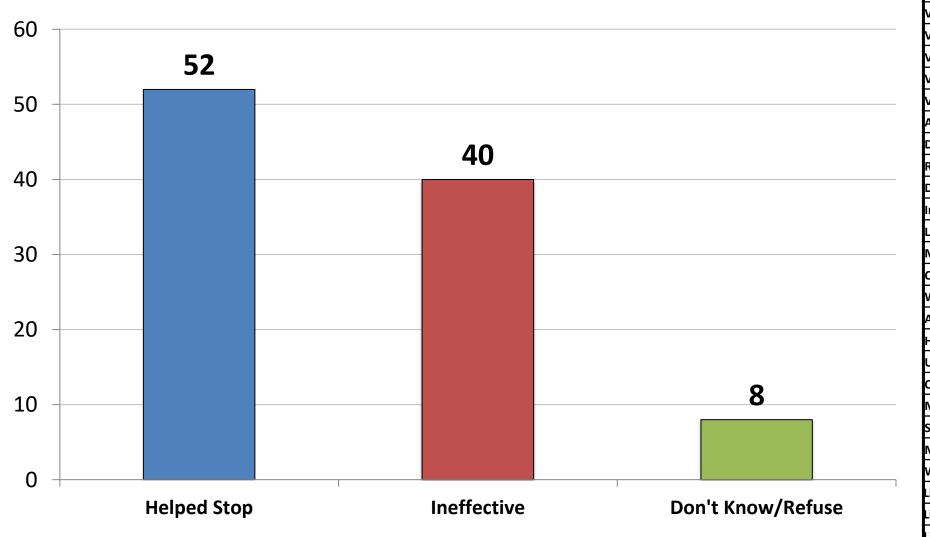
	<u>Yes</u>	<u>No</u>
East	47	41
Midwest	59	29
South	52	37
West	50	40
Vote Trump 2020	71	18
Vote Biden 2020	35	54
Vote Cong. – GOP	70	20
Vote Cong. – DEM	33	57
Vote Cong.– UND	47	23
Approve Biden	37	54
Disapprove Biden	67	21
Republican	68	22
Democrat	40	48
Independent	47	41
Liberal	44	49
Moderate	43	41
Conservative	67	23
White	55	36
African- American	41	45
Hispanic	51	32
Under 55	57	32
Over 55	44	44
Married	56	34
Single	49	37
Men	61	32
Women	44	41
Live in Urban Area	58	33
Live in Suburban Area	46	41
Live in Rural Area	56	33
		1

What was the overall impact of President Biden's vaccine mandates in 2021?

The mandates helped stop the spread the COVID-19 and were the right course of action,

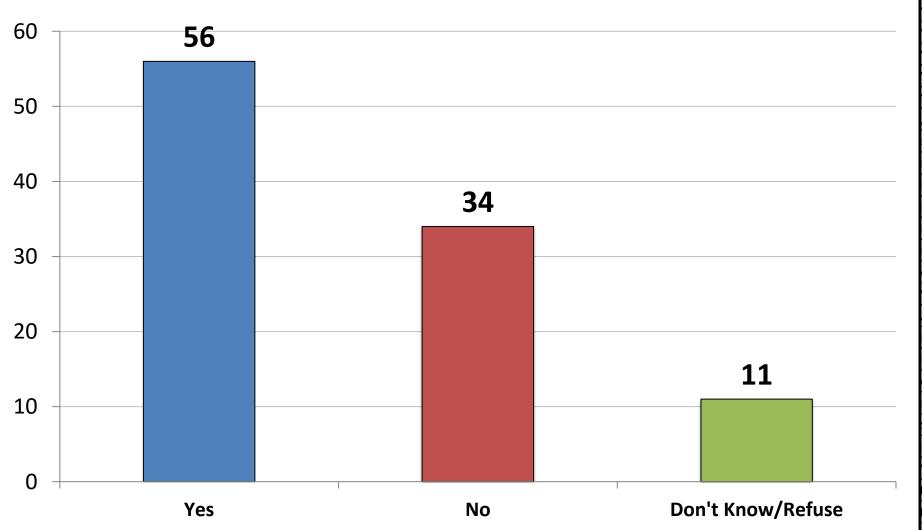
OR,

The mandates were ineffective in stopping COVID-19 and harmed jobs and the economy.



	<u>Helped</u>	<u>Ineff.</u>
East	62	29
Midwest	45	49
South	47	43
West	59	34
Vote Trump 2020	23	68
Vote Biden 2020	79	14
Vote Cong. – GOP	26	67
Vote Cong. – DEM	83	10
Vote Cong UND	31	47
Approve Biden	82	12
Disapprove Biden	23	67
Republican	26	66
Democrat	78	14
ndependent	51	40
Liberal	78	17
Moderate	57	32
Conservative	27	65
White	46	47
African- American	64	24
Hispanic	67	26
Under 55	52	37
Over 55	51	43
Married	51	42
Single	52	36
Men	46	47
Women	57	33
ive in Urban Area	63	29
ive in Suburban Area	49	42
ive in Rural Area	43	51
		5

Do you believe that pharmaceutical companies and government health officials overlooked or downplayed side effects to COVID-19 vaccines in order to rush the vaccines to approval?



	<u>Yes</u>	<u>No</u>
East	54	36
Midwest	59	28
South	57	33
West	53	38
Vote Trump 2020	73	17
Vote Biden 2020	41	49
Vote Cong. – GOP	72	19
Vote Cong. – DEM	37	52
Vote Cong.– UND	61	22
Approve Biden	42	48
Disapprove Biden	70	20
Republican	70	20
Democrat	46	43
Independent	51	39
Liberal	45	45
Moderate	50	38
Conservative	70	21
White	58	33
African- American	48	38
Hispanic	56	32
Under 55	63	26
Over 55	46	44
Married	60	32
Single	53	33
Men	65	28
Women	48	39
Live in Urban Area	64	26
Live in Suburban Area	51	39
Live in Rural Area	55	33
		6

National – iCan September 2022 McLaughlin & Associates